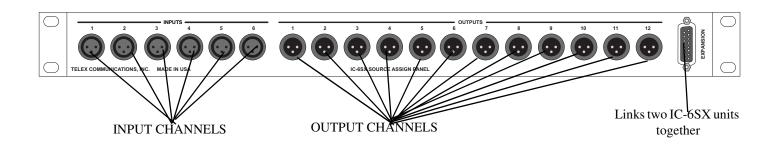
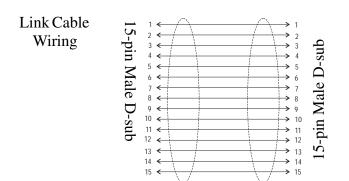
Installation and Operation Instructions

IC-6SX Source Assignment Panel

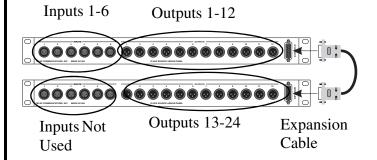
INSTALLATION: When the cable is plugged into either the input or the output channels, it locks in place. On the input channels, push the Silver tab to release the plug.





NOTE: An optional pre-wired, unshielded cable is available Use p/n: 9002-7690-000 when ordering

LINKING TWO UNITS TOGETHER



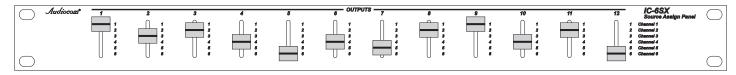
EXPANSION CONNECTOR (15-PIN D-SUB FEMALE) PINOUT

Description	Pin Number
Channel 1 Audio	1, 9
Channel 2 Audio	2, 10
Channel 3 Audio	3, 11
Channel 4 Audio	4, 12
Channel 5 Audio	5, 13
Channel 6 Audio	6, 14
Signal Common (GND)	7, 8, 15

Input (3 pin XLR Female) & Output (3 pin XLR Male) Connector

Table 1:

Description	Pin Number(s)
Signal Common (GND)	1
Balanced Audio	2,3



Set Switches to assign input channels to output channels

9350-7690-000 Rev C 4-2006

SPECIFICATIONS

Dimensions:	H: 1.75" (44.5 mm) W: 19.0" (482 mm) D: 3.85" (98 mm)
Weight:	
-	N/A
Matrix Type:	Passive, Mechanically Switched
* =	6, Balanced, Female XLR type
1	

PROPRIETARY NOTICE

The product information and design disclosed herein were originated by and are the property of Telex Communications, Inc. Telex reserves all patent, proprietary design, manufacturing, reproduction, use and sales rights thereto, and to any article disclosed therein, except to the extent rights are expressly granted to others.

COPYRIGHT NOTICE

Copyright 2006 by Telex Communications, Inc. All rights reserved. Reproduction, in whole or in part, without prior written permission from Telex is prohibited.

WARRANTY NOTICE

See the enclosed warranty card for further details.

CUSTOMER SUPPORT

Technical questions should be directed to:

Customer Service Department RTS/Telex Communications, Inc. 12000 Portland Avenue South Burnsville, MN 55337 USA Telephone: 800-392-3497 Fax: 800-323-0498

Factory Service: 800-553-5992

RETURN SHIPPING INSTRUCTIONS

Customer Service Department Telex Communications, Inc. (Lincoln, NE) Telephone: 402-467-5321

Fax: 402-467-3279

Factory Service: 800-553-5992

Please include a note in the box which supplies the company name, address, phone number, a person to contact regarding the repair, the type and quantity of equipment, a description of the problem and the serial number(s).

SHIPPING TO THE MANUFACTURER

All shipments of product should be made via UPS Ground, prepaid (you may request from Factory Service a different shipment method). Any shipment upgrades will be paid by the customer. The equipment should be shipped in the original packing carton. If the original carton is not available, use any suitable container that is rigid and of adequate size. If a substitute container is used, the equipment should be wrapped in paper and surrounded with at least four (4) inches of excelsior or similar shock-absorbing material. All shipments must be sent to the following address and must include the Proof of Purchase for warranty repair. Upon completion of any repair the equipment will be returned via United Parcel Service or specified shipper, collect.

Factory Service Department Telex Communications, Inc. 8601 Cornhusker Hwy. Lincoln, NE 68507 U.S.A. Attn: Service



BE HEARD